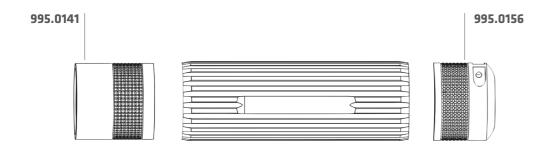
ACCESSORIES

PRODUCT	DESCRIPTION	PARTNUMBER	WEIGHT	SINGLE BOX SIZE	EAN CODE
**************************************	Battery: Li-lon cell 18650 with USB-C (3000 mAh - Q3r)	951.030	54 g	L: 17.0 cm, W: 11.0 cm, H: 4.5 cm	5704049911437
0_	Color filter Set B/R/Y/G with adapter (for Q3/V3)	950.014	24 g	L: 17.0 cm, W: 11.0 cm, H: 4.5 cm	5704049901230
2	Helmet: Adapter mount for torch - Universal	950.070	44 g	L: 17.0 cm, W: 11.0 cm, H: 5 cm	5704049905092
	Helmet adapter: Fast rail mili- tary helmet (Q3/Q7 series)	950.072	32 g	L: 17.0 cm, W: 11.0 cm, H: 5 cm	5704049905115
-	Bike holder Q3/Q4/Q7 series	950.012	48 g	L: 17.0 cm, W: 11.0 cm, H: 5.5 cm	5704049904491
1	Camping bulb Q3/V3 series	950.028	28 g	L: 7.0 cm, W: 6.5 cm, H: 3.5 cm	5704049901346

SPAREPARTS

PRODUCT	DESCRIPTION	PARTNUMBER	EAN CODE
	Nylon pouch for SUPRABEAM Q3r	995.0017	5704049900400
	Switch complete for SUPRABEAM Q3r	995.0156	5704049911604
	Replacement Lense for Q3r, complete	995.0141	5704049907942



Distributor's Stamp:

Suprabeam is manufactured by the Steiner Group and distributed worldwide by:

Steiner A/S Dyssen 3 DK-8200 Aarhus N, Denmark

Phone: +45 87 525 212 **www.suprabeam.com** info@suprabeam.com



KEY FEATURES / UNIQUE SELLING POINTS (USP)



WATER- AND DUSTPROOF - IP68

Tested according to IP68 ensures water proof (2m) and dustproof protection. Designed for trouble-free usage in the field even in wet, dirty or dusty conditions.



3000 mAh BATTERY WITH USB-C

The rechargeable 3'000 mAh Li-lon battery offers USB-C integrated charging. Purchase a second battery and charge one battery whilst using the torch with the other battery. True continuous operation



DC CONVERTER TECHNOLOGY

Our latest DC converter technology offers highest performance and efficiency. It reduces the heat of the LED and decreases the energy consumption. Up to 50 % longer



DIMMING + MEMORY

The electronic task switch combined with our new dimming control, offers simple and stepless power adjustment. It memorizes the last used light output and one single click activates maximum power again.



ERGONOMIC TASK SWITCH

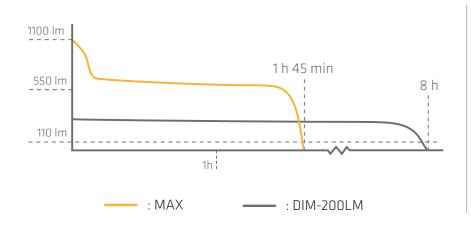
The ergonomic task switch is easy to operate and gives you a tactile feedback. The switch and the solid silicone cover are designed for extreme long lifetime.




ROTATING HYPERFOCUS™

The rotating Hyperfocus™ offers instant change from floodlight to spotlight by turning the lamp-head. Simple single hand control of the light beam with two fingers.

LIGHT CURVE AND RUNTIMES





WHAT'S IN THE BOX

TORCH



















DIMENSIONS



www.suprabeam.com

PACKAGING



PACKAGING

Customs Tariff Number:	8513 1000
Packaging:	Recyclable Cardboard Packaging
Single Box Content / Size / Weight:	1 pcs, height/width/depth: 18 x 14 x 4 cm / 303 g
Master Box Content / Size / Weight:	10 pcs, height/width/depth: 37.5 x 19.5 x 20.2 cm / 3.4 kg
Part. No.:	503.531
EAN-CODE:	5704049911833

SPECIFICATIONS

LED / Focus Configuration:	1 CREE Power Chip / Rotating Hyperfocus™
Case Material / Surface Treatment:	Prime Aluminium quality 6061, anodized
Case Color:	Anthracite Dark Grey
Switch at Rear:	Electronic Switch with Solid Silicone Buttor
Dimensions:	L: 122 mm, ø: 26.5 mm
Weight incl. Battery:	130 g
Ingress Protection Rating:	Waterproof (2m) and Dust proof IP68
Temperature (Operation):	-20°C to +50°C

ELECTRONICS

Built in Controller:	Yes, dimmable
Standard Power Source:	Li-ion 18650 (3000 mAh) with USB-C
Charging Time:	80% = 3 h 35 min, 100% = 4 h 55 min
Beam / Distance:	Variable from Spot to Floodlight / 200 Meters
Luminous Flux:	Max: 1100 lm / Dim: 600-6 lm
Lighting Time:	Max: 1 h 45 min / Low Dim: 300 h
Accessories Included:	Pouch with Nylon Fastener and Press Stud, Strap, USB-C-Cable
Charging Temperature:	-0°C to +45°C